

VERSION: 3.7

High-Power LPDA

<u>100 – 500 MHz</u> Product Code: LPDA-A0054

SPECIFICATIONS:

Product versions:			
LPDA-A0054	High-power product, 1 kW		
	uses a 7/16 (f) connector		
LPDA-A0054-01	Low-power product, 10 W		
	uses an N-type female		
Electrical:			
Frequency range	100 – 500 MH	100 – 500 MHz	
VSWR	2.5 :1		
Nominal input impedance	50 Ω	50 Ω	
Gain on horison	7 dBi typical	7 dBi typical	
Elevation 3 dB beamwidth	60°		
Azimuth 3 dB beamwidth	110º	110º	
Polarisation	Linear, adjusta horizontal	Linear, adjustable vertical and horizontal	
MTBF	50,000 hrs	50,000 hrs	
Feed power handling			
	LPDA-A0054	LPDA-A0054-01	
Connectors	7/16 female	N-type (f)	
	1 kW	10 W	
Mechanical:			
Dimensions (w x l)	1600 mm x 17	1600 mm x 1700 mm	
Material	Aluminium, sta fibreglass	Aluminium, stainless steel, fibreglass	
Total mass	16 kg	16 kg	
Mounting	Off – centre on 1.1 m isolation		
	pole (supplied)		
Environmental: designed to n			
Wind survival on mast		160 km/h (calculated)	
Temperature range	mperature range - 30 °C (no icing) to + 65 °C		

PRODUCT FEATURES:

- Low VSWR and high gain over the frequency band
- High feed power handling of 1 kW
- Vertical and horizontal polarisation
- Easy to assemble and disassemble
- Rugged construction

PRODUCT APPLICATIONS:

- Wideband monitoring
- High-power applications

PRODUCT DESCRIPTION:

The LPDA-A0054 is a directional log-periodic dipole array that covers the frequency band 100 to 500 MHz at 1 kW of feed power with a typical gain of 7 dBi. Off-centre mounted on a supplied isolation pole.

Polarisation is adjustable between vertical and horizontal via the mounting bracket.

This antenna can be customized for frequencies in a wideband of frequencies with excellent gain, VSWR and higher power handling.

RELATED PRODUCT:

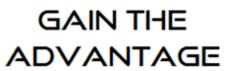
LPDA-A0030: mounting at the back



DISTRIBUTION BY: Cyntony Corporation 195 Follen Road Lexington, Massachusetts sales@cyntony.com 781-430-0675

AUTHORIZED USA





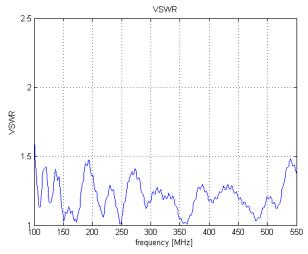
Updated 2015-05-11

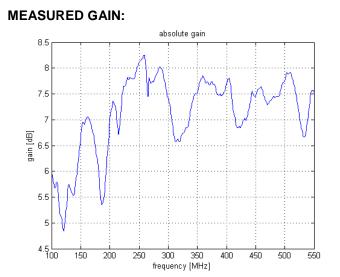
High-Power LPDA

100 – 500 MHz Product Code: LPDA-A0054

VSWR AND GAIN GRAPHS:

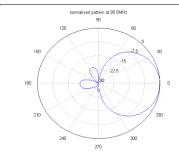
Typical VSWR:

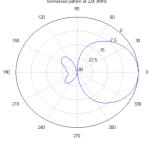


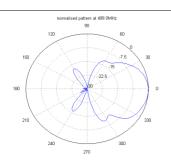


VERSION: 3.7


Normalised radiation patterns: E-plane:

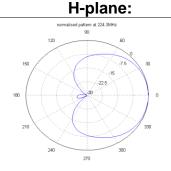


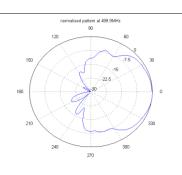












500 MHz

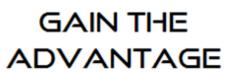


AUTHORIZED USA DISTRIBUTION BY: Cyntony Corporation 195 Follen Road Lexington, Massachusetts sales@cyntony.com 781-430-0675

224 MHz

224 MHz





Updated 2015-05-11

100 MHz

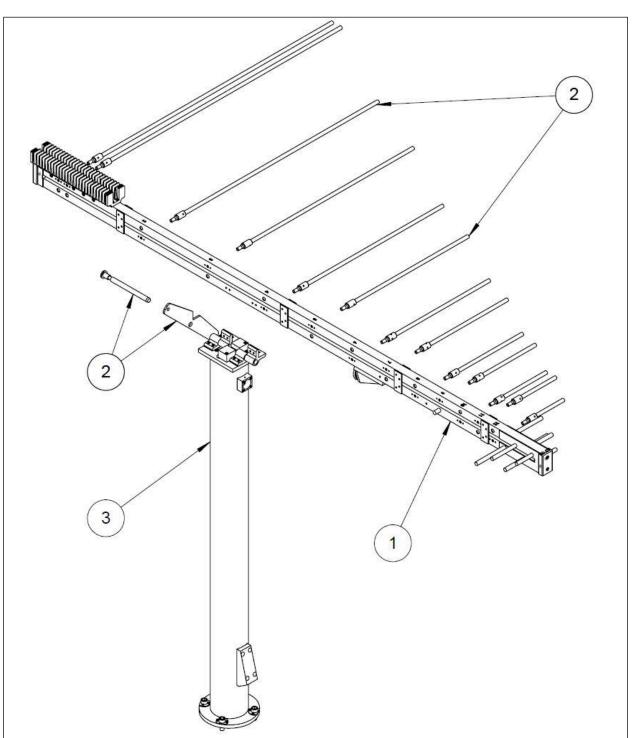
100 MHz

High-Power LPDA

<u>100 – 500 MHz</u> Product Code: LPDA-A0054

VERSION: 3.7

EXPLODED VIEW OF LPDA-A0054 (only one side elements shown):



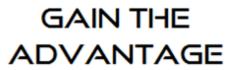


Updated 2015-05-11

PAGE 3 of 4

AUTHORIZED USA DISTRIBUTION BY: Cyntony Corporation 195 Follen Road Lexington, Massachusetts sales@cyntony.com 781-430-0675





High-Power LPDA

100 – 500 MHz

Product Code: LPDA-A0054

VERSION: 3.7

RE-ORDER PARTS LIST (refer to figure 1):

No	Product order code	Description	Contents
1	MISC-A0062-01	Spare boom section for LPDA-A0054	1 off LPDA-A0054 boom section, 7/16 connector
2	MISC-A0038	Spare element kit for LPDA-A0054	Complete set of elements, 2 of each, 26 total 1 off rotator arm 1 off hinge rod 1 off rotator rope (not shown) 1 off element bag (not shown)
3	MISC-A0062-02	Spare isolator pole for LPDA-A0054	1 off isolator pole 1 off 7/16 (m) RG225 jumper cable (not shown)
4	MISC-A0062-05	Hinge pin for LPDA-A0054	Hinge pin only
5	MISC-A0062-06	Hinge rotator arm for LPDA-A0054	Rotator arm only

Connectors used for LPDA-A0054:

- Suhner 7/16 (female) 4 hole flange with M3 stud (23_716-50-0-1)
- Suhner 7/16 (male) crimp for RG214 (11_716-50-7-2)
- Suhner 7/16 (female) 4 hole flange for RG214 (25_716-50-7-2)

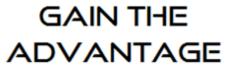
Connectors used for LPDA-A0054-01:

- Suhner N-type (female) 4 hole flange for Sucoform 141 (25 N-50-3-9)
- Suhner N-type (male) crimp for RG223 (11 N-50-3-29)
- Suhner N-type (female) 4 hole flange for RG223 (25 N-50-3-7)



AUTHORIZED USA DISTRIBUTION BY: Cyntony Corporation 195 Follen Road Lexington, Massachusetts sales@cyntony.com 781-430-0675





Updated 2015-05-11 PAGE 4 of 4