

VERSION: 3.9

Active Monitoring Antenna

20 - 6000 MHz Product Code: OMNI-A0098

SPECIFICATIONS:

OMNI-A0098-03	Active antenna with passive bypass
	and single N-type female connector
OMNI-A0098-04	Passive antenna with two N-type
	female connectors
Electrical:	·······
Frequency range*:	Band A: 20 – 1000 MHz
	Band B: 1000 – 6000 MHz
Gain	See figures 1 & 2
Nominal H-plane 3 dB beamwidth	360°
Nominal E-plane 3 dB beamwidth	60°
Azimuth ripple (RMS)	Band A: ±1.5 dB
	Band B: ±2.5 dB
VSWR (typ.)	< 2:1
Polarisation	Linear, vertical
RF power rating	Receive only
Connector type	N-type female
Input voltage (via coaxial cable.)	13 – 24 VDC
Input current	< 150 mA
OP1dB (typ.) (in active mode)	10.5 – 12.5 dBm
OIP2 (typ.) (in active mode)	31 dBm
OIP3 (typ.) (in active mode)	24.5 – 28.5 dBm
Noise Figure	3.2 – 3.4 dB
Sensitivity	See figure 3
OMNI-A0098-03 active/passive mode	Min 10 ⁶ (at 20 cpm)
switching cycles.	< 5 ms
Switching speed	
Mechanical:	1
Height	730 mm x 350 mm
Weight	< 8.5 kg
Weight	< 0.0 kg
Environmental: designed to meet the fol	lowing specifications
Operating temperature	-40 °C to +65 °C
Storage temperature	-55 °C to +85 °C
UV stability	Yes
Operational rainproof	Yes
Operational humidity	95% at +25 °C and +55 °C
Wind velocity (no ice)	180 km/h
Sand and dust resistant	Yes
Vibration	10 Hz – 300 Hz: 0.01 g2/Hz
	300 Hz – 500 Hz: 0.03 g2/Hz
Mechanical shock	40 g @15 ms all axis
Indirect lightning survival	Yes
Salt fog	Yes. 47 °C with 5% NaCl solution

* OMNI-A0098-03 bands A and B are internally combined

PRODUCT DESCRIPTION:

This vertically polarised omni-directional antenna consists of an active antenna array, covering 20 to 6000 MHz. The antennas are combined under 1 compact radome and output in either a single (OMNI-A0098-03) or two connectors (OMNI-A0098-04). The active part of the antenna protects the system from excessive field strengths and boosts low level signals.

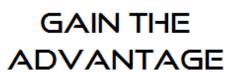
The active version of this antenna relies on DC power injection on the output port of the antenna. The antenna is best utilised with the MISC-A0022-01 power supply for this purpose. The OMNI-A0098-03 features a passive-bypass mode which is engaged when the antenna is not powered. In this mode, the antenna is completely passive, allowing for low distortion measurements in the presence of high incident fields.

The antenna, when paired with the OMNI-A0156 or OMNI-A0100 horizontally polarised omni-directional monitoring systems, provide full spectrum coverage for diverse SIGINT requirements.



AUTHORIZED USA DISTRIBUTION BY: Cyntony Corporation 195 Follen Road Lexington, Massachusetts sales@cyntony.com 781-430-0675





Updated 2020-03-31

PAGE 1 of 2

- PRODUCT FEATURES:
 - Ultra wideband 20 to 6000 MHz
 - Protected against excessive field strengths
 - Very good sensitivity
 - Low profile compared to passive alternatives
 - Robust
 - IP63

APPLICATION AREAS:

- General spectrum monitoring
- Suitable for vehicle-mount and mast-mount applications
- Internal limiter allow operation in adverse EMC environments

RELATED PRODUCTS:

- MISC-A0022-01 power supply
- OMNI-A0107 compact VP active monitoring antenna
- OMNI-A0156 HP active monitoring antenna

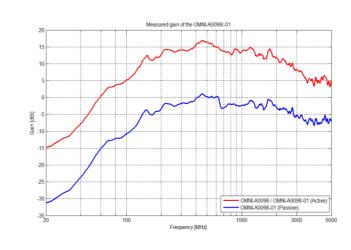
Active Monitoring Antenna

20 - 6000 MHz

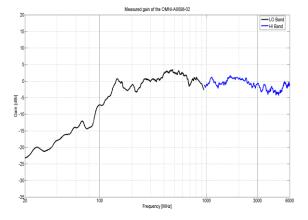
GAIN:

Product Code: OMNI-A0098











SENSITIVITY:

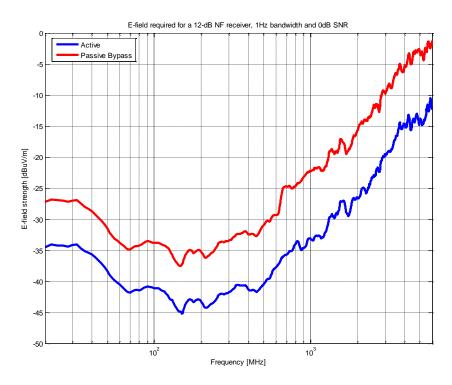
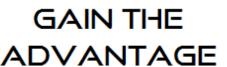


Figure 3: OMNI-A0098 E-field strength required for 12 dB NF receiver, 1 Hz bandwidth and 0 dB SNR (includes external noise in urban environment)



AUTHORIZED USA DISTRIBUTION BY: Cyntony Corporation 195 Follen Road Lexington, Massachusetts sales@cyntony.com 781-430-0675





Updated 2020-03-31