

VERSION: 2.3



PRODUCT FEATURES:

- 50 W continuous power handling
- Gain of 6.5 dBi
- Self-contained balanced antenna, no groundplane required
- Spring-mounted whip
- Omni-directional H-plane (azimuth) pattern
- RoHS compliant

APPLICATIONS:

- RCIED signal suppression
- VIP protection
- Convoy protection

High Gain Mobile Omni Antenna

2.4 – 2.5 GHz Product Code: OMNI-A0130

SPECIFICATIONS:

Electrical:	
Frequency range	2400 – 2500 MHz
VSWR	< 2.0:1
Nominal input impedance	50 Ω
Connector	N-type female
Feed power handling	50 W
Gain	6.0 dBi ± 1 dB
E-plane 3 dB beamwidth	22 ⁰
H-plane 3 dB beamwidth	360°
Polarisation	Vertical
Mechanical:	
Dimensions (I x d)	450 mm x 135 mm
Weight	< 1 kg
Mounting method	NATO flange 4 and 6 holes
Environmental: designed to m	eet the following specifications
Wind survival	160 km/h
Temperature (operational)	- 30 °C to +70 °C
Water ingress rating	IP 65 (NEMA 4X)
RoHS	Compliant

PRODUCT DESCRIPTION:

The OMNI-A0130 is a high gain omni-directional antenna that has been designed to be used in high-powered transmit applications to suppress signals in applications like convoy protection and for RCIED. The design of this antenna allows it to bend up to 70°.

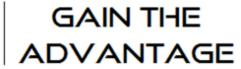
The OMNI-A0130 has an omni-directional azimuth pattern with a low level of ripple to ensure all-round protection and an elevation pattern that shows no pattern break-up. This antenna is rated for 50 W indefinite continuous duty power handling.



DISTRIBUTION BY: Cyntony Corporation 195 Follen Road Lexington, Massachusetts sales@cyntony.com 781-430-0675

AUTHORIZED USA





Updated 2015-05-21

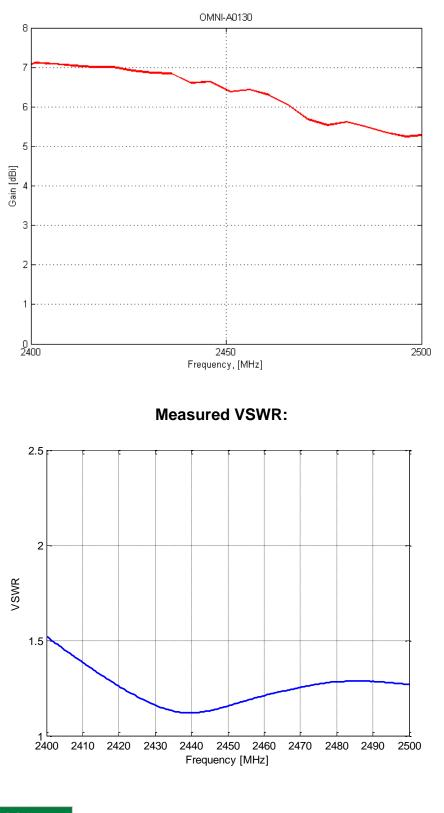
High Gain Mobile Omni Antenna

<u>2.4 – 2.5 GHz</u>

Product Code: OMNI-A0130

VERSION: 2.3

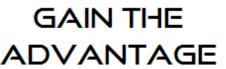
Measured gain:





AUTHORIZED USA DISTRIBUTION BY: Cyntony Corporation 195 Follen Road Lexington, Massachusetts sales@cyntony.com 781-430-0675





PAGE 2 of 2

Updated 2015-05-21