


High-Power Wideband VHF Whip

20 - 100 MHz

Product Code: MONO-A0083

VERSION: 1.2



SPECIFICATIONS:

Electrical:	
Frequency range	20 – 100 MHz
VSWR:	< 2.5:1
Feed power handling	200 W
Gain	> -15 dBi
Elevation 3 dB beamwidth	60° (± 10°)
Nominal input impedance	50 Ω
Polarisation	Vertical
Connector	N-type female
Groundplane requirements	Groundplane dependent,
	Minimum 2000 mm x
	2000 mm recommended
Mechanical:	
Length	1600 mm
Base diameter	135 mm
Weight	< 4 kg
Mounting base	NATO flange 4 and 6 holes
Environmental: designed to mee	t the following specifications
Wind loading	180 km/h
Temperature (operational)	- 30 °C to + 65 °C (no icing)
Shock	20 G at 10 msec
Thermal shock	- 20 °C to +70 °C: 10 cycles

PRODUCT DESCRIPTION:

The antenna has an excellent radiation pattern and a consistently low VSWR across the entire frequency band. It can handle full rated power continuously at all frequencies, making it ideal for all 100% duty-cycle applications. The insulated radiator is robust, hard-wearing and impervious to fuel, oil and hydraulic fluid.

FEATURES:

- Wide frequency coverage (20 to 100 MHz)
- High-power, 200 W at 100% duty cycle
- Excellent VSWR
- Omni-directional azimuth pattern
- Rugged and hard-wearing
- Suited to low-profile applications

APPLICATIONS:

- Improvised explosive device (IED) suppression
- Communications interception

AUTHORIZED USA DISTRIBUTION BY:

Cyntony Corporation 195 Follen Road Lexington, Massachusetts sales@cyntony.com 781-430-0675

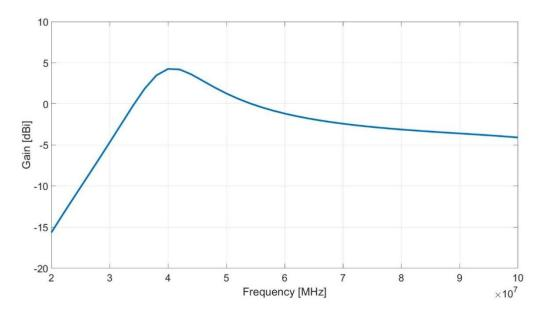


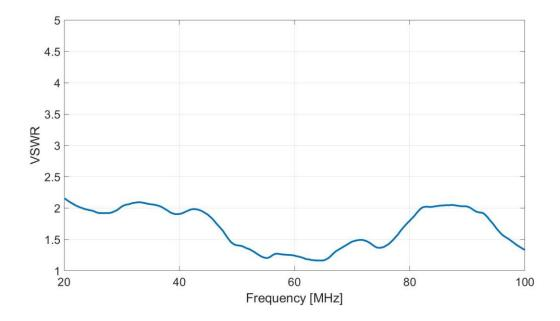
High-Power Wideband VHF Whip

20 – 100 MHz

Product Code: MONO-A0083 VERSION: 1.2

VSWR and Gain graphs*:





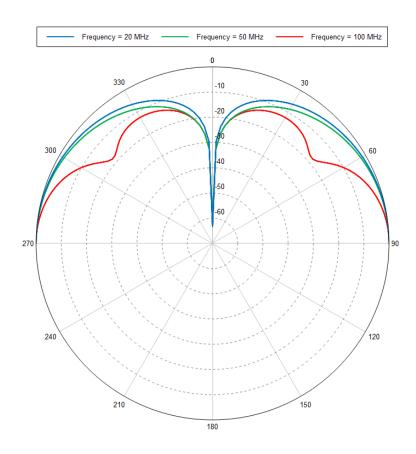
^{*} Measured on a 5000 mm x 5000 mm groundplane

High-Power Wideband VHF Whip

20 - 100 MHz

Product Code: MONO-A0083 VERSION: 1.2

Elevation:



AUTHORIZED USA DISTRIBUTION BY:

Cyntony Corporation 195 Follen Road Lexington, Massachusetts sales@cyntony.com 781-430-0675

